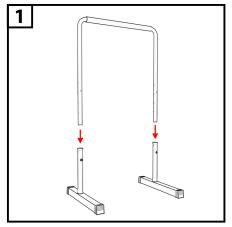
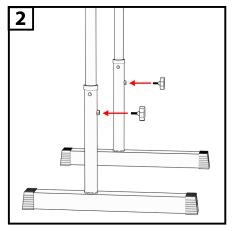


## **ASSEMBLY INSTRUCTIONS**

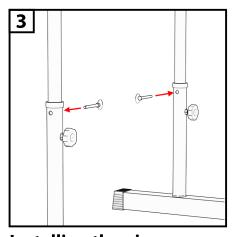


Installing the frame
Insert the upper frame into the
2 lower base pieces at desired
height.



**Installing the knobs**Screw in the adjustment knobs to secure the upper frame in place

**TIP:** Ensure screws are tight to avoid wobble.



**Installing the pins**For added stability, insert the safety pins into the lower base to secure the upper frame.